ALAMEDA COUNTY

Social Services Agency





Our Mission

To promote the economic and social well-being of individuals, families, neighborhoods and communities.

Our agency serves one in four Alameda County residents, totaling approximately 491,000 people. We work collectively and in partnership with over 150 organizations to serve the needs of the community.

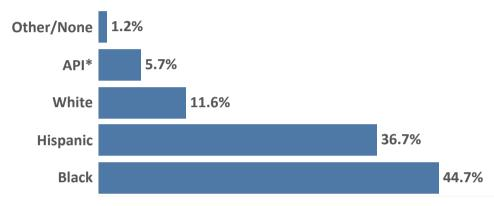


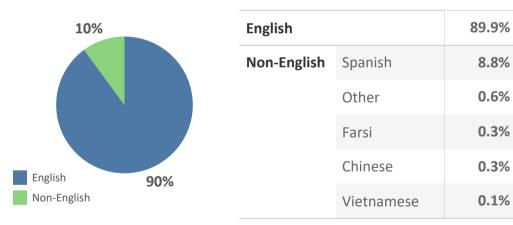


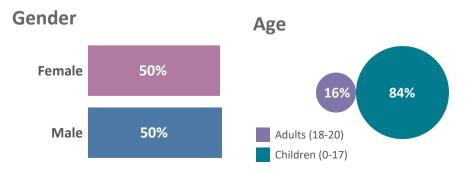
Data in this report represent estimates of service delivery units and summary counts. All the service delivery units speak to efforts made in August 2022 unless otherwise specified. Actual counts may vary from 0% to 5% from similarly published reports.





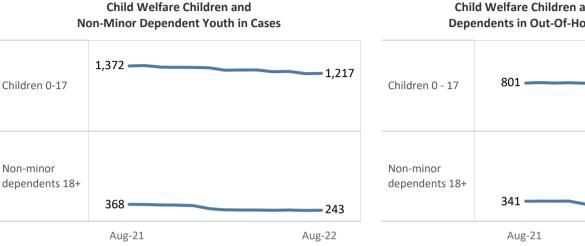




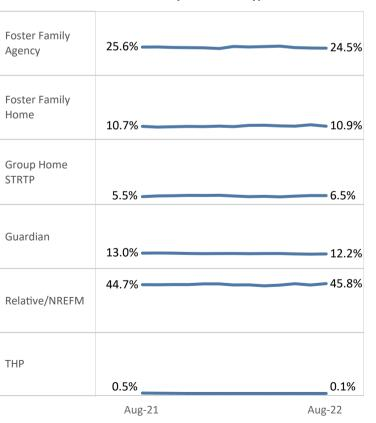


Data in this report represent estimates of service delivery units and summary counts. Actual counts may vary from 0% to 5% from similarly published reports.

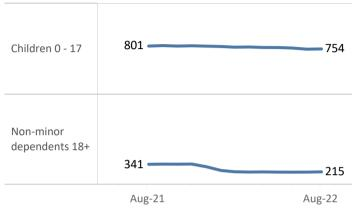
Child Welfare (CW) provides services to improve the lives of children and families in Alameda County by serving children and youth who have experienced, or are at risk of experiencing, abuse or neglect.



Child Welfare Children 0 - 17 in Placement by Placement Type



Child Welfare Children and Non-Minor **Dependents in Out-Of-Home Placements**



AB 12: Child Welfare Non-Minor Dependent Youth 18+ in Placement by Placement Type

Foster Family Agency	2.6%	6.0%
Foster Family Home	1.2%	1.4%
Group Home STRTP	2.6%	3.3%
Guardian	5.0%	7.0%
Relative/NREFM	3.8%	6.5%
SILP	41.1%	31.6%
THP	43.7%	44.2%
	Aug-21	Aug-22

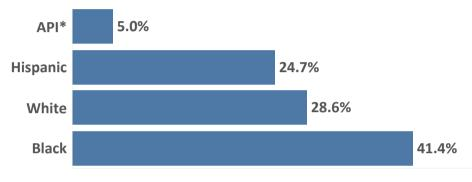
Definitions of terms appear on the last page *Asian/Pacific Islander

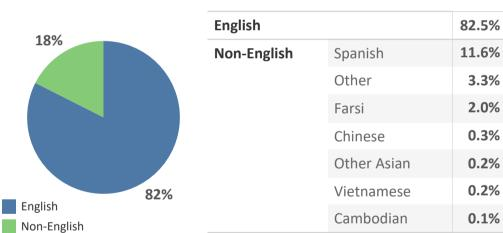
Page 1

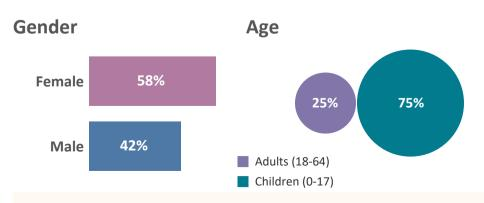


The California Work Opportunity and Responsibility to Kids (CalWORKs) Program provides time-limited cash aid, employment assistance and employment support services to eligible adults with children. Welfare to Work (WTW) is the mandatory employment and training program for CalWORKs adults. Clients must register for WTW unless exempted for a condition that prevents them from working.

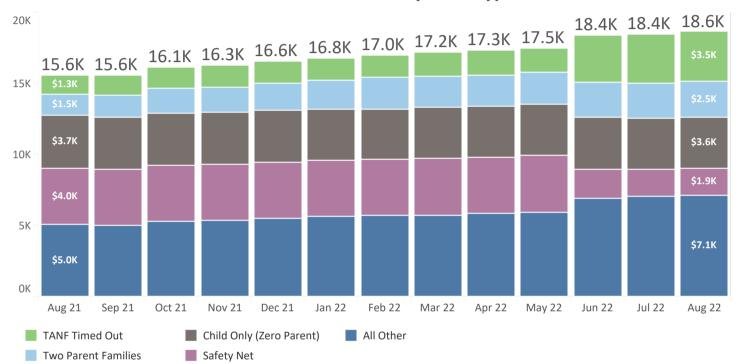




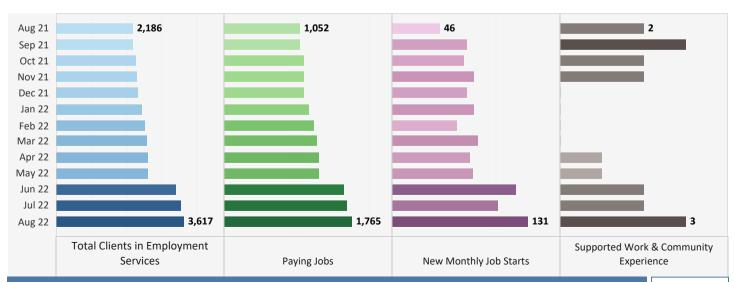




CalWORKs Individuals by Case Type



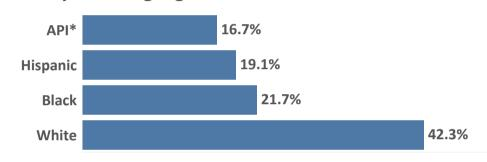
Welfare to Work Individuals

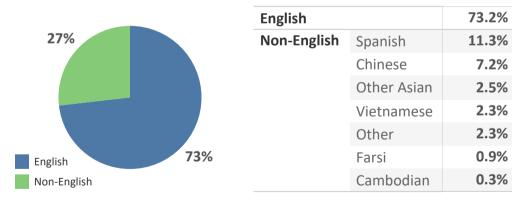


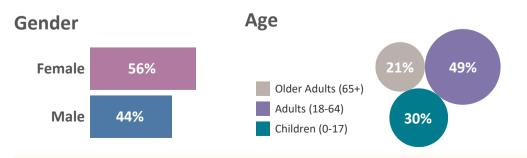
Definitions of terms appear on the last page *Asian/Pacific Islander

CalFresh Caseload % Difference 79.7K 2021 **August** 90.8K +13.9% 2022 **August NA CalFresh Caseload** % Difference 76.1K 2021 **August** 86.1K +13.2% 2022 **August**

Ethnicity and Language

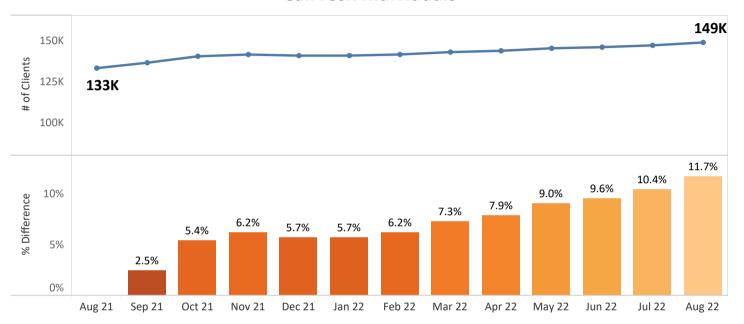




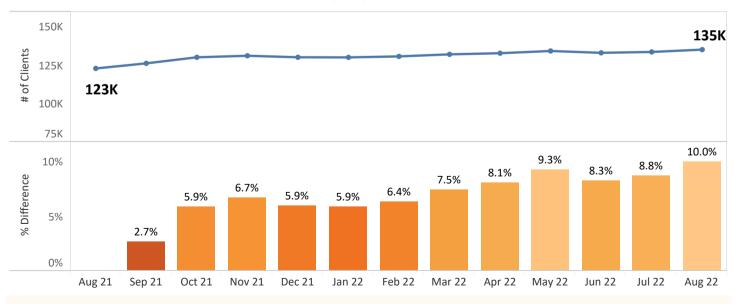


CalFresh (formerly known as Food Stamps) is California's version of the federal Supplemental Nutrition Assistance Program (SNAP). The CalFresh program helps to improve the health and well-being of qualified households and individuals by providing them a means to meet their nutritional needs.

CalFresh Individuals



Non-Assistance (NA) CalFresh Individuals



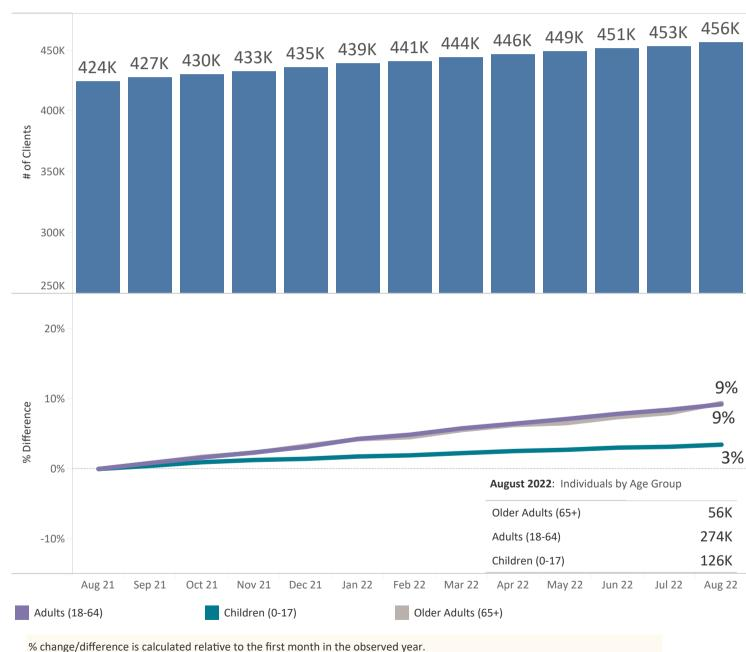
% change/difference is calculated relative to the first month in the observed year.

Data in this report represent estimates of service delivery units and summary counts. Actual counts may vary from 0% to 5% from similarly published reports.

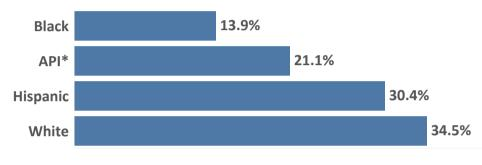


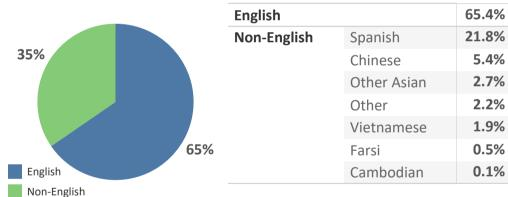
Medi-Cal is a public health insurance program which provides needed health care services for low-income individuals including families with children, older adults, persons with disabilities, foster care, pregnant women, and low income people with specific diseases such as tuberculosis, breast cancer, or HIV/AIDS. Medi-Cal is financed equally by the state and federal government

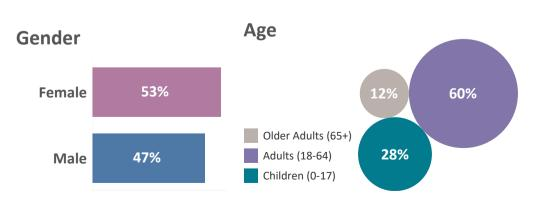
Medi-Cal Individuals





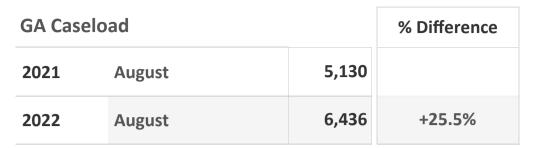






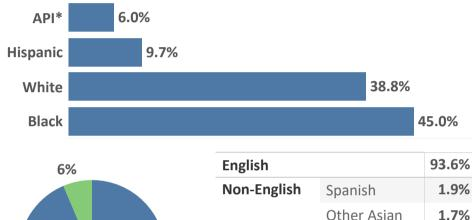
Data in this report represent estimates of service delivery units and summary counts. Actual counts may vary from 0% to 5% from similarly published reports. Reported numbers and percents shown here correspond to Medi-Cal clients enrolled by SSA.

Definitions of terms appear on the last page *Asian/Pacific Islander



Ethnicity and Language

Non-English



Other

Chinese Farsi

Vietnamese

Cambodian

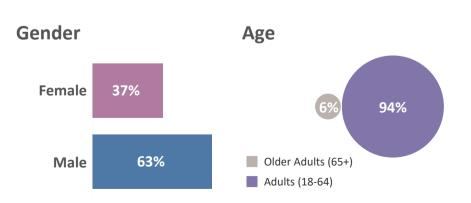
1.4%

0.6%

0.6%

0.2%

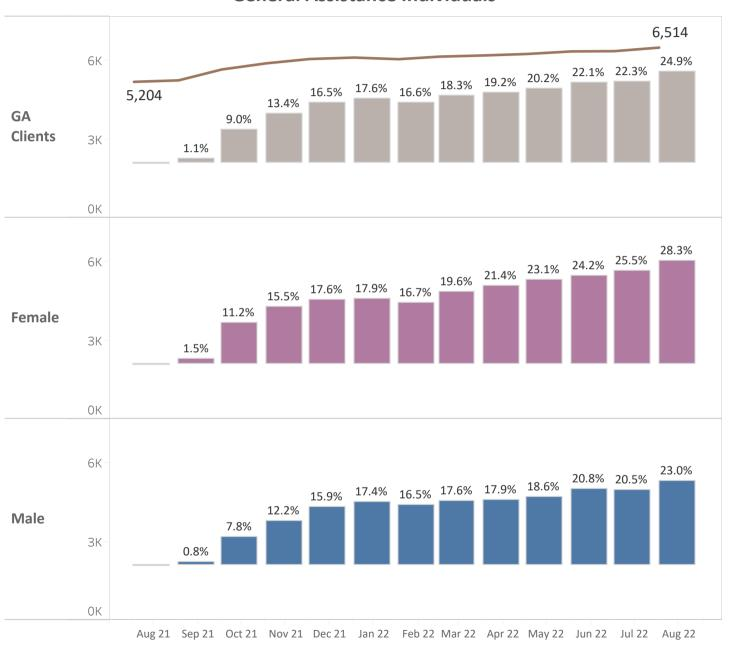
0.1%



94%

General Assistance (GA) provides cash aid to indigent adults and emancipated minors who are legal residents of Alameda County and who have no other means of support.

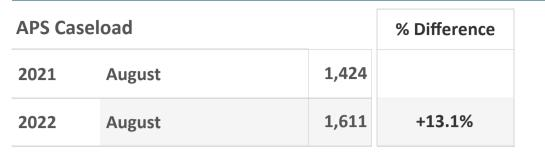
General Assistance Individuals



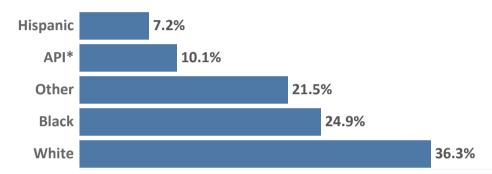
% change/difference is calculated relative to the first month in the observed year.

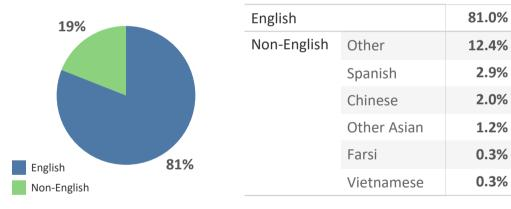
Definitions of terms appear on the last page *Asian/Pacific Islander

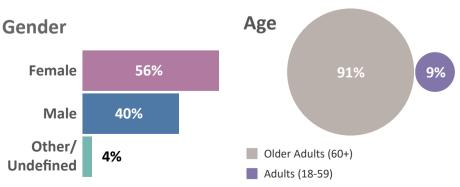
Data in this report represent estimates of service delivery units and summary counts. Actual counts may vary from 0% to 5% from similarly published reports.



Ethnicity and Language







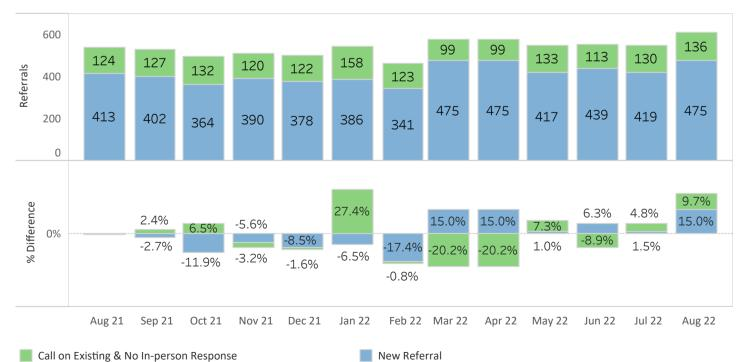
Data in this report represent estimates of service delivery units and summary counts. Actual counts may vary from 0% to 5% from similarly published reports.

Alameda County Division of Adult Protection (DAP) consists of Adult Protective Services (APS), Office of the Public Guardian-Conservator (PG/PC), and the Public Administrator's Office (PA). Together these programs provide a continuum of services that form a safety net for vulnerable adults.

APS Caseload



APS Referrals




% change/difference is calculated relative to the first month in the observed year.

Definitions of terms appear on the last page

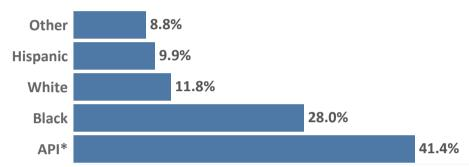
*Asian/Pacific Islander

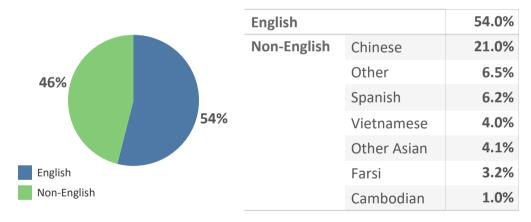
September 2022

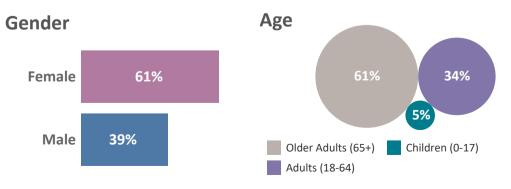
In-Home Supportive Services



Ethnicity and Language



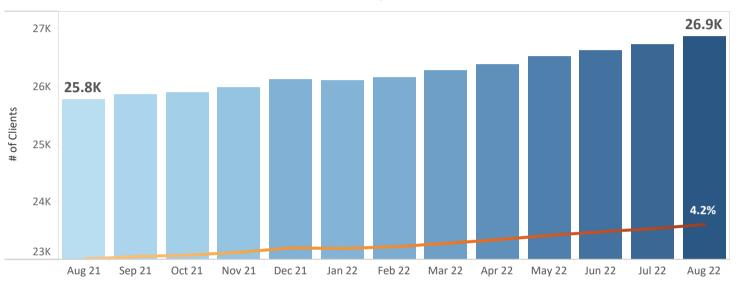




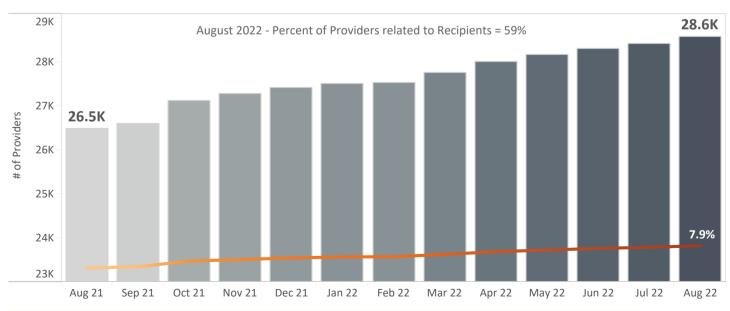
Data in this report represent estimates of service delivery units and summary counts. Actual counts may vary from 0% to 5% from similarly published reports.

IHSS provides in-home care for the elderly and persons with disabilities to support them in their own homes and communities, rather than placing them in more restrictive and expensive institutional care settings.

IHSS Recipients



IHSS Providers

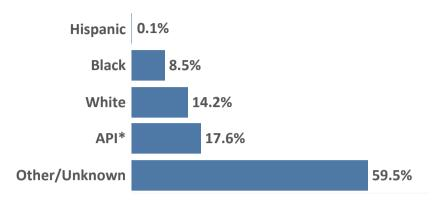


% change/difference is calculated relative to the first month in the observed year.

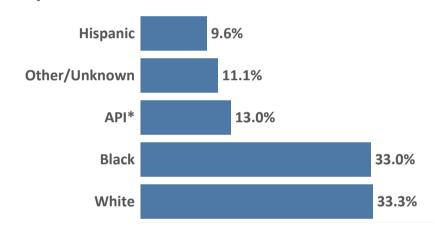
Definitions of terms appear on the last page *Asian/Pacific Islander

Page 7

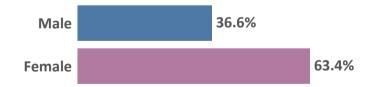
Ethnicity - Congregate Meals



Ethnicity - Home Delivered Meals



Gender - Congregate Meals



Gender - Home Delivered Meals

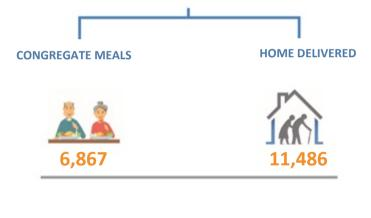


The Alameda County Area Agency on Aging (AAA) prevents isolation, premature institutionalization, abuse, and negative health outcomes for older adults. In partnership with County-based adult services programs and a wide network of community-based organizations, the AAA provides a continuum of care that is both responsive to older adults' needs and flexible in design.

Access to Nutritious Food

Congregate and home delivered meals are provided to Alameda County older adults who cannot prepare or obtain nutritionally adequate meals for themselves. These meals assist clients in maintaining a nutritious diet.

Total Individuals Served: 18,353

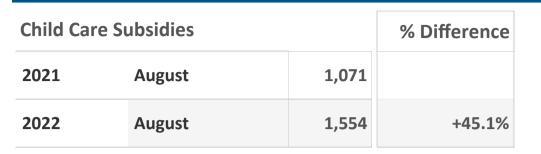


Total Meals Served: 94,409









Child care subsidies are made available to eligible families on a time-limited basis. These subsidies are vital to finding and maintaining employment, education, and training for families and providing an opportunity to support a child's development.

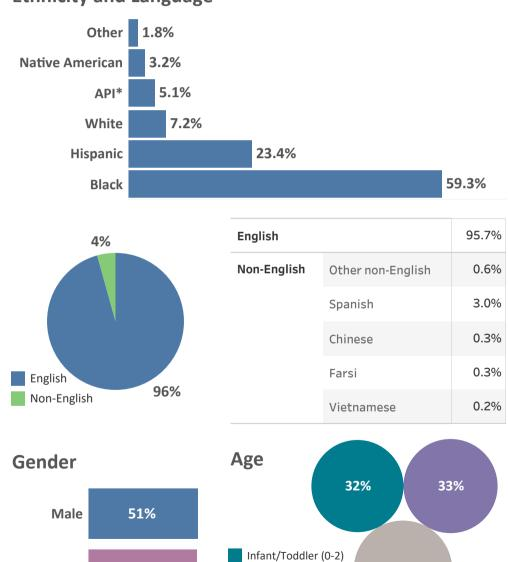
1,554Children August 2022

79%
CalWORKs Stage 1

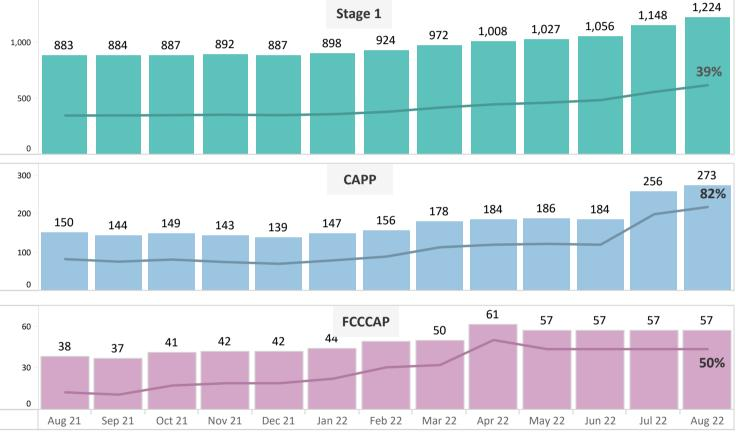
17%
California Alternative
Payment Program (CAPP)

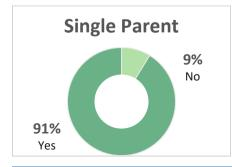
4%
Foster Care Child Care
Allowance Program (FCCCAP)

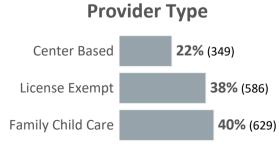
Ethnicity and Language



Child Care Individuals









Preschool (3-5)

School Age (5-12)

50%

Female

Demographics by Program - Individuals

September 2022

							0		uucc		2 - 2 da da				21 11 2		
		Medi	-Cal	CalFr	esh	CalW	ORKs	General A	ssistance	IHS	SS	APS**		Child Welfare		Child	Care
Grand Tota	Grand Total		100.0%	148,722	100.0%	18,625	100.0%	6,514	100.0%	26,859	100.0%	1,611	100.0%	1,460	100.0%	1,554	100.0%
Older Adults	Female	32,587	7.1%	18,767	12.6%	2	0.0%	245	3.8%	9,491	35.3%	835	51.8%	0	0.0%	267	17.2%
(65+)	Male	23,223	5.1%	12,550	8.4%	9	0.0%	166	2.5%	4,403	16.4%	568	35.3%	0	0.0%	292	18.8%
	Undefined	6	0.0%	4	0.0%	0	0.0%	0	0.0%	0	0.0%	60	3.7%	0	0.0%	0	0.0%
Adults (18-64)	Female	148,704	32.6%	43,038	28.9%	3,725	20.0%	2,178	33.4%	6,407	23.9%	70	4.3%	136	9.3%	260	16.7%
(18-04)	Male	125,650	27.5%	30,244	20.3%	887	4.8%	3,925	60.3%	4,768	17.8%	73	4.5%	107	7.3%	247	15.9%
	Undefined	14	0.0%	7	0.0%	1	0.0%	0	0.0%	0	0.0%	5	0.3%	0	0.0%	0	0.0%
Children (0-17)	Female	61,718	13.5%	21,759	14.6%	7,054	37.9%	0	0.0%	578	2.2%	0	0.0%	586	40.1%	241	15.5%
(0-17)	Male	64,240	14.1%	22,351	15.0%	6,946	37.3%	0	0.0%	1,212	4.5%	0	0.0%	629	43.1%	247	15.9%
	Undefined	3	0.0%	2	0.0%	1	0.0%	0	0.0%	0	0.0%	0	0.0%	2	0.1%	0	0.0%
Ethnicity	Ethnicity		100.0%	148,722	100.0%	18,625	100.0%	6,514	100.0%	26,859	100.0%	1,611	100.0%	1,460	100.0%	1,554	100.0%
API*		95,949	21.0%	24,889	16.7%	934	5.0%	388	6.0%	11,125	41.4%	163	10.1%	83	5.7%	76	4.9%
Black		63,330	13.9%	32,228	21.7%	7,719	41.4%	2,932	45.0%	7,523	28.0%	401	24.9%	652	44.7%	930	59.8%
Hispanic		138,552	30.4%	28,378	19.1%	4,598	24.7%	629	9.7%	2,668	9.9%	116	7.2%	534	36.6%	361	23.2%
Native Americ	an	972	0.2%	360	0.2%	49	0.3%	37	0.6%	74	0.3%	9	0.6%	11	0.8%	50	3.2%
White		157,188	34.5%	62,855	42.3%	5,325	28.6%	2,528	38.8%	3,175	11.8%	584	36.3%	169	11.6%	108	6.9%
Other		154	0.0%	12	0.0%	0	0.0%	0	0.0%	2,294	8.5%	338	21.0%	11	0.8%	29	1.9%
Language		456,145	100.0%	148,722	100.0%	18,625	100.0%	6,514	100.0%	26,859	100.0%	1,611	100.0%	1,460	100.0%	1,554	100.0%
English		298,417	65.4%	108,858	73.2%	15,359	82.5%	6,099	93.6%	14,481	53.9%	1,305	81.0%	1,312	89.9%	1,487	95.7%
Cambodian		528	0.1%	404	0.3%	10	0.1%	5	0.1%	265	1.0%	2	0.1%	0	0.0%	0	0.0%
Chinese		33,042	7.2%	13,136	8.8%	70	0.4%	112	1.7%	5,632	21.0%	32	2.0%	4	0.3%	4	0.3%
Farsi		2,156	0.5%	1,382	0.9%	372	2.0%	11	0.2%	872	3.2%	5	0.3%	5	0.3%	4	0.3%
Other		10,013	2.2%	3,435	2.3%	615	3.3%	92	1.4%	1,769	6.6%	199	12.4%	9	0.6%	9	0.6%
Other Asian	Other Asian		0.9%	1,309	0.9%	15	0.1%	32	0.5%	1,089	4.1%	17	1.1%	0	0.0%	1	0.1%
Spanish		99,394	21.8%	16,821	11.3%	2,156	11.6%	124	1.9%	1,670	6.2%	46	2.9%	129	8.8%	46	3.0%
Vietnamese		8,632	1.9%	3,377	2.3%	28	0.2%	39	0.6%	1,081	4.0%	5	0.3%	1	0.1%	3	0.2%

Definitions of terms appear on the last page

^{*}Asian/Pacific Islander

^{**} as of January 2022, APS Age Groups are Adults (18-59) and Older Adults (60+)

		Medi-Cal		CalFresh		CalWORKs		General Assistance		IHSS		APS		Child Welfare		Child Care	
Total Persons		456,145	100.0%	148,722	100.0%	18,625	100.0%	6,514	100.0%	26,859	100.0%	1,611	100.0%	1,460	100.0%	1,554	100.0%
North County	Alameda	15,824	3.5%	5,434	3.7%	619	3.3%	133	2.0%	1,067	4.0%	80	5.0%	49	3.4%	35	2.3%
	Albany	3,305	0.7%	680	0.5%	83	0.4%	11	0.2%	78	0.3%	15	0.9%	5	0.3%	10	0.6%
	Berkeley	17,343	3.8%	8,332	5.6%	501	2.7%	373	5.7%	1,257	4.7%	156	9.7%	52	3.6%	48	3.1%
	Emeryville	3,184	0.7%	1,199	0.8%	158	0.8%	58	0.9%	246	0.9%	26	1.6%	5	0.3%	31	2.0%
	Oakland	169,806	37.2%	67,057	45.1%	9,775	52.5%	3,891	59.7%	11,585	43.1%	573	35.6%	469	32.1%	765	49.2%
	Piedmont	632	0.1%	121	0.1%	3	0.0%	5	0.1%	31	0.1%	10	0.6%	2	0.1%	0	0.0%
Tri-City	Fremont	40,578	8.9%	10,645	7.2%	1,161	6.2%	346	5.3%	2,641	9.8%	105	6.5%	46	3.2%	90	5.8%
	Newark	10,623	2.3%	2,599	1.7%	256	1.4%	69	1.1%	656	2.4%	28	1.7%	15	1.0%	12	0.8%
	Union City	18,165	4.0%	4,946	3.3%	504	2.7%	99	1.5%	1,288	4.8%	52	3.2%	25	1.7%	51	3.3%
Central	Castro Valley	11,432	2.5%	2,932	2.0%	248	1.3%	78	1.2%	571	2.1%	61	3.8%	28	1.9%	21	1.4%
County	Hayward	70,956	15.6%	19,470	13.1%	2,536	13.6%	747	11.5%	3,142	11.7%	198	12.3%	126	8.6%	217	14.0%
	San Leandro	40,426	8.9%	12,896	8.7%	1,399	7.5%	315	4.8%	2,176	8.1%	110	6.8%	78	5.3%	121	7.8%
	San Lorenzo	9,241	2.0%	2,439	1.6%	212	1.1%	74	1.1%	467	1.7%	18	1.1%	23	1.6%	24	1.5%
Tri-Valley	Dublin	8,353	1.8%	2,200	1.5%	185	1.0%	41	0.6%	583	2.2%	30	1.9%	22	1.5%	13	0.8%
	Livermore	14,805	3.2%	3,625	2.4%	408	2.2%	154	2.4%	531	2.0%	64	4.0%	46	3.2%	74	4.8%
	Pleasanton	8,245	1.8%	1,794	1.2%	181	1.0%	36	0.6%	456	1.7%	62	3.8%	15	1.0%	11	0.7%
Other	Other	13,227	2.9%	2,353	1.6%	396	2.1%	84	1.3%	84	0.3%	23	1.4%	454	31.1%	31	2.0%

Cases by Program and City of Residence

Medi-Cal		i-Cal	CalFresh		CalWORKs		General Assistance		IHSS		APS		Child Welfare		Child Care		
Total Cases		256,967	100.0%	90,798	100.0%	7,801	100.0%	6,436	100.0%	26,859	100.0%	1,611	100.0%	1,460	100.0%	1,554	100.0%
North County	Alameda	9,121	3.5%	3,238	3.6%	240	3.1%	131	2.0%	1,067	4.0%	80	5.0%	49	3.4%	35	2.3%
	Albany	1,821	0.7%	407	0.4%	27	0.3%	11	0.2%	78	0.3%	15	0.9%	5	0.3%	10	0.6%
	Berkeley	12,514	4.9%	6,874	7.6%	217	2.8%	373	5.8%	1,257	4.7%	156	9.7%	52	3.6%	48	3.1%
	Emeryville	2,113	0.8%	813	0.9%	62	0.8%	58	0.9%	246	0.9%	26	1.6%	5	0.3%	31	2.0%
	Oakland	95,624	37.2%	41,193	45.4%	4,242	54.4%	3,871	60.1%	11,585	43.1%	573	35.6%	469	32.1%	765	49.2%
	Piedmont	463	0.2%	93	0.1%	2	0.0%	5	0.1%	31	0.1%	10	0.6%	2	0.1%	0	0.0%
Tri-City	Fremont	22,570	8.8%	6,042	6.7%	436	5.6%	332	5.2%	2,641	9.8%	105	6.5%	46	3.2%	90	5.8%
	Newark	5,727	2.2%	1,548	1.7%	107	1.4%	66	1.0%	656	2.4%	28	1.7%	15	1.0%	12	0.8%
	Union City	10,003	3.9%	2,819	3.1%	195	2.5%	96	1.5%	1,288	4.8%	52	3.2%	25	1.7%	51	3.3%
Central County	Castro Valley	6,350	2.5%	1,725	1.9%	107	1.4%	74	1.1%	571	2.1%	61	3.8%	28	1.9%	21	1.4%
	Hayward	37,228	14.5%	11,256	12.4%	1,021	13.1%	735	11.4%	3,142	11.7%	198	12.3%	126	8.6%	217	14.0%
	San Leandro	21,445	8.3%	7,335	8.1%	594	7.6%	314	4.9%	2,176	8.1%	110	6.8%	78	5.3%	121	7.8%
	San Lorenzo	4,944	1.9%	1,473	1.6%	91	1.2%	70	1.1%	467	1.7%	18	1.1%	23	1.6%	24	1.5%
Tri-Valley	Dublin	4,676	1.8%	1,205	1.3%	64	0.8%	38	0.6%	583	2.2%	30	1.9%	22	1.5%	13	0.8%
	Livermore	8,089	3.1%	2,061	2.3%	167	2.1%	144	2.2%	531	2.0%	64	4.0%	46	3.2%	74	4.8%
	Pleasanton	4,823	1.9%	1,114	1.2%	69	0.9%	34	0.5%	456	1.7%	62	3.8%	15	1.0%	11	0.7%
Other	Other	9,456	3.7%	1,602	1.8%	160	2.1%	84	1.3%	84	0.3%	23	1.4%	454	31.1%	31	2.0%

Definition of Terms

CalWORKs

Two Parent Families: Families with children living in the home with two non-disabled, natural or adoptive parents.

Safety Net: Families with children living in the home whose natural or adoptive parents are ineligible or excluded from receiving assistance.

Temporary Assistance for Needy Families (TANF) Timed-Out: Families with children living in the home whose parents are ineligible to receive assistance because an adult head-of-household or spouse of a head-of-household has received federal TANF assistance for a total of 48 cumulative months.

Child-Only (Zero Parent): Families with children living in the home whose parents are ineligible to receive assistance.

Total Clients in Welfare to Work: All active CalWORKs adults who have been registered into the Welfare to Work (WTW) program. WTW is the mandatory employment and training program for CalWORKs adults. Clients must register for WTW unless exempted for a condition that prevents them from working. Not all registered WTW clients are actively engaged in the program, as they may be scheduled for activities that have not yet begun, between activities, or non-compliant prior to sanction.

Subsidized Work and Community Experience: Includes public or private sector employment under the close supervision of the activity provider that helps provide basic job skills and can help lead to eventual unsubsidized employment.

Paying Jobs: Includes unsubsidized and subsidized, public and private sector jobs and self-employment.

CalFresh

Non-Assistance CalFresh Individuals: Client receives CalFresh assistance but does not receive a monthly cash grant under the California Work Opportunity and Responsibility to Kids (CalWORKs) program or other state-funded program.

All CalFresh Individuals: All clients receiving CalFresh.

Non-Assistance CalFresh Caseloads: Non-Assistance CalFresh recipients are those who get CalFresh each month, but do not receive a monthly cash grant under the California Work Opportunity and Responsibility to Kids (CalWORKs) program.

All CalFresh Caseloads: All cases receiving CalFresh.

Child Welfare

Non-Minor Dependents: Youth ages 18-20 in Extended Foster Care under AB12.

SILP: Supervised Independent Living Placement.

Guardian Home: Placement with court-appointed legal guardian.

Relative/NREFM: Relative/Non-Relative Extended Family Member.

Group Home: 24-Hour staffed residential and/or treatment facility for foster youth.

Foster Family Home: County licensed foster care home.

Foster Family Agency Home: Foster home certified by a Foster Family Agency.

STRTP: Short Term Residential Therapeutic Program.

THP+FC: Transitional Housing Program plus Foster Care, which provides supportive housing for older teens and non-minor dependents.

Child Care

CalWORKs Stage One: Supports a family's access to immediate and continuous child care as parents/caregivers participate in their welfare-to-work activities.

California Alternative Payment Program (CAPP): Provides child care to low to moderate income families. Families must be working, enrolled in training towards a vocational goal, physically or mentally incapacitated, or seeking employment.

Foster Care Child Care Allowance Program (FCCCAP): Provides a time limited "bridge" to longer term child care solutions. The program is used at the time of placement to stabilize children in the best possible setting.

Single Parent: Sole parent/caretaker who lives with and is legally/financially responsible for the child.

Licensed Family Child Care (FCC): A business which provides child care in an individual's private home. FCCs vary widely from a home that can care for a few children up to a large family child care home that cares for up to 14 children.

Center-Based Program (also known as "Child Care Center" or "Day Care Center"): Any child care facility of any capacity, other than a family child care home as defined in Education Code Section 102352f.(1).

License-Exempt: Child care providers who can operate legally without a license.