ALAMEDA COUNTY

Social Services Agency


March 2022 MONTHLY REPORT



Our Mission

To promote the economic and social well-being of individuals, families, neighborhoods and communities.

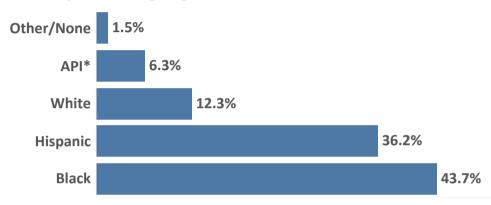
Our agency serves one in four Alameda County residents, totaling approximately 476,000 people. We work collectively and in partnership with over 150 organizations to serve the needs of the community.

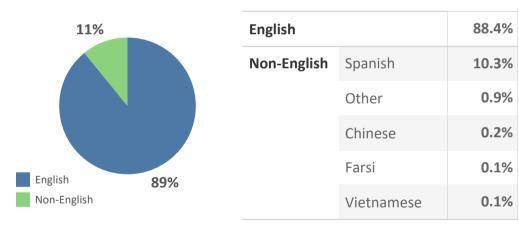


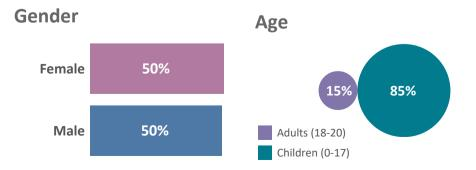


Data in this report represent estimates of service delivery units and summary counts. All the service delivery units speak to efforts made in February 2022 unless otherwise specified. Actual counts may vary from 0% to 5% from similarly published reports.










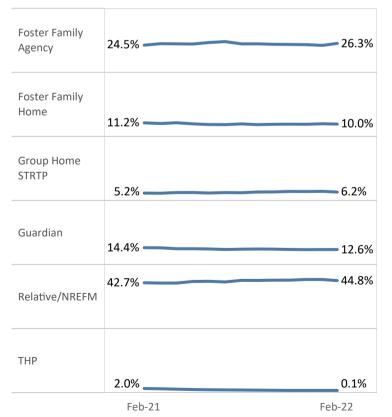
Data in this report represent estimates of service delivery units and summary counts. Actual counts may vary from 0% to 5% from similarly published reports.

Child Welfare (CW) provides services to improve the lives of children and families in Alameda County by serving children and youth who have experienced, or are at risk of experiencing, abuse or neglect.

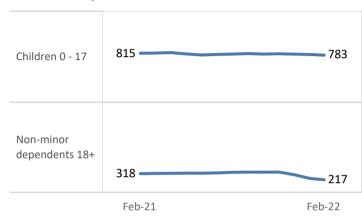
Child Welfare Children and Non-Minor Dependent Youth in Cases 1,382 1,284 Children 0-17







Child Welfare Children and Non-Minor Dependents in Out-Of-Home Placements



AB 12: Child Welfare Non-Minor Dependent Youth 18+ in Placement by Placement Type

Foster Family Agency	3.8%	4.6%
Foster Family Home	1.3%	1.4%
Group Home STRTP	2.2%	1.8%
Guardian	5.7%	7.8%
Relative/NREFM	3.5%	6.5%
SILP	37.1%	33.070
THP	46.3%	44.2%
	Feb-21	Feb-22

Definitions of terms appear on the last page *Asian/Pacific Islander

Page 1

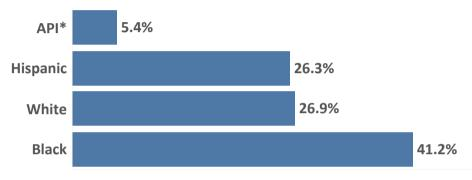
CalWORKs Caseload % Difference

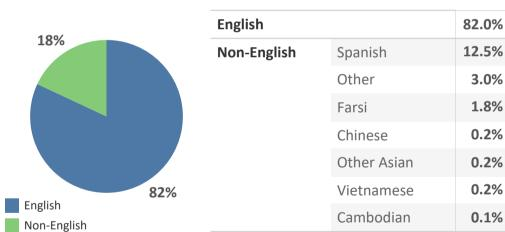
2021 February 7,314

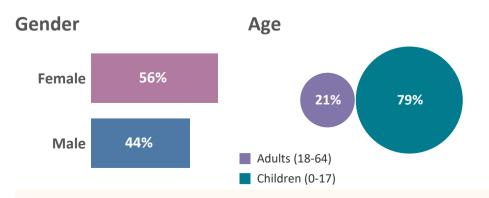
2022 February 7,507 2.6%

The California Work Opportunity and Responsibility to Kids (CalWORKs) Program provides time-limited cash aid, employment assistance and employment support services to eligible adults with children. Welfare to Work (WTW) is the mandatory employment and training program for CalWORKs adults. Clients must register for WTW unless exempted for a condition that prevents them from working.

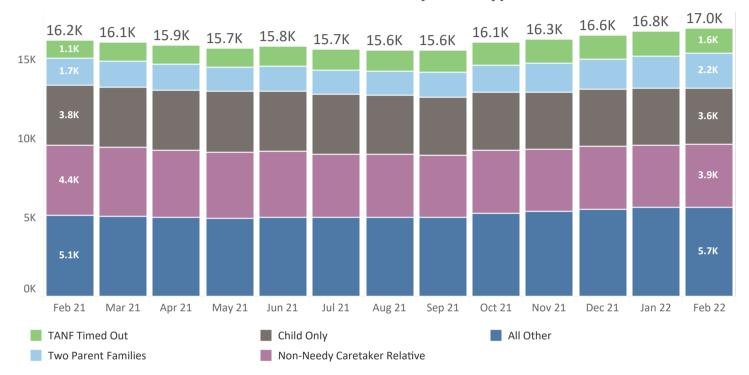
Ethnicity and Language



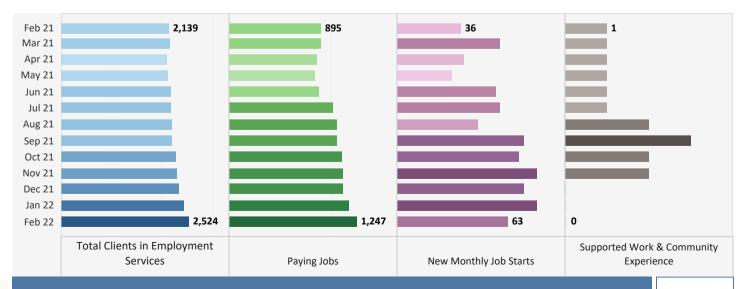




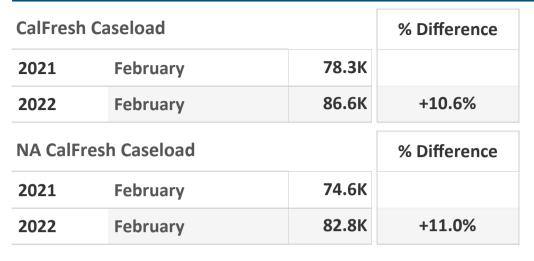
CalWORKs Individuals by Case Type



Welfare to Work Individuals



Definitions of terms appear on the last page *Asian/Pacific Islander



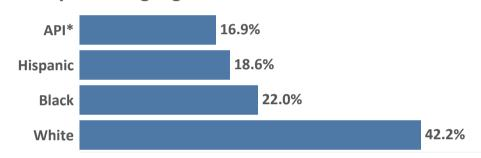
Gender

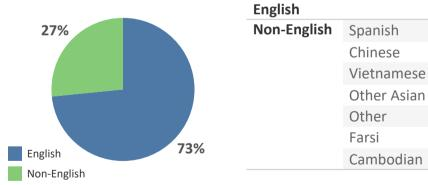
Female

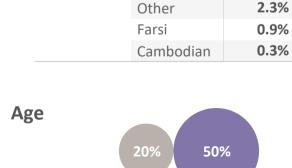
Male

56%

44%







29%

73.4%

11.0%

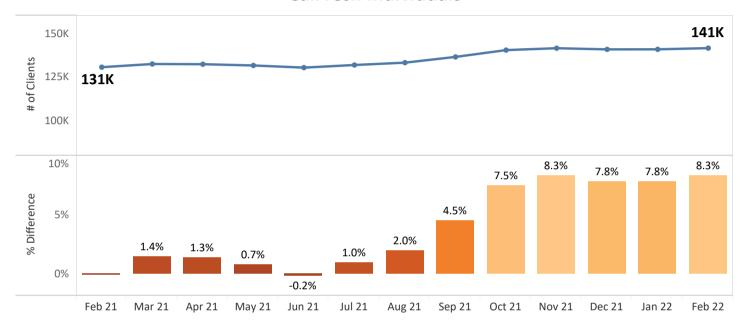
7.3%

2.4%

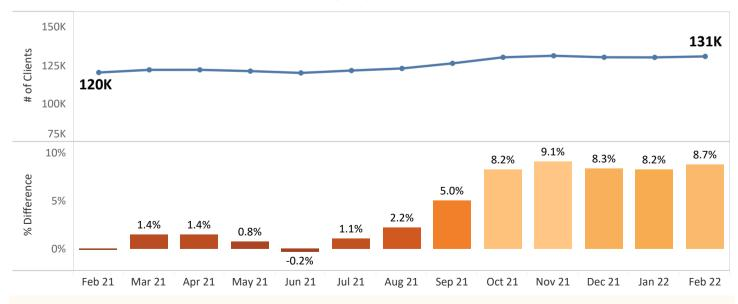
2.4%

CalFresh (formerly known as Food Stamps) is California's version of the federal Supplemental Nutrition Assistance Program (SNAP). The CalFresh program helps to improve the health and well-being of qualified households and individuals by providing them a means to meet their nutritional needs.

CalFresh Individuals



Non-Assistance (NA) CalFresh Individuals



% change/difference is calculated relative to the first month in the observed year.

Data in this report represent estimates of service delivery units and summary counts. Actual counts may vary from 0% to 5% from similarly published reports.

Older Adults (65+)

Adults (18-64)

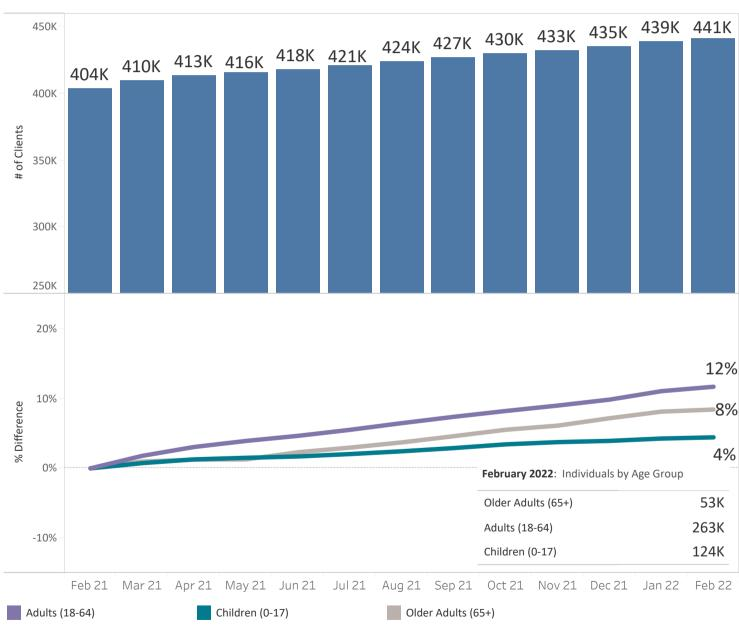
Children (0-17)

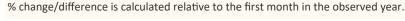
Definitions of terms appear on the last page. *Asian/Pacific Islander



Medi-Cal is a public health insurance program which provides needed health care services for low-income individuals including families with children, older adults, persons with disabilities, foster care, pregnant women, and low income people with specific diseases such as tuberculosis, breast cancer, or HIV/AIDS. Medi-Cal is financed equally by the state and federal government

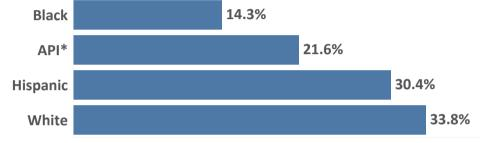
Medi-Cal Individuals




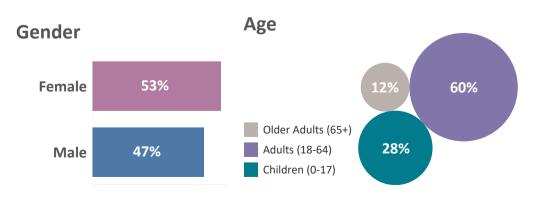


Definitions of terms appear on the last page *Asian/Pacific Islander

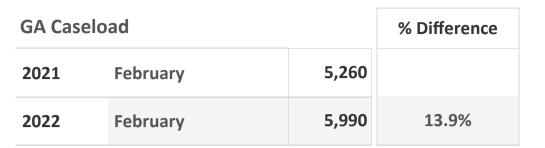
Ethnicity and Language

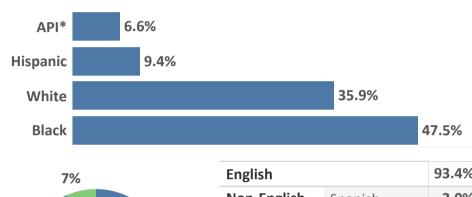





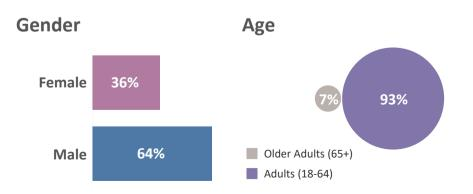


Data in this report represent estimates of service delivery units and summary counts. Actual counts may vary from 0% to 5% from similarly published reports. Reported numbers and percents shown here correspond to Medi-Cal clients enrolled by SSA.



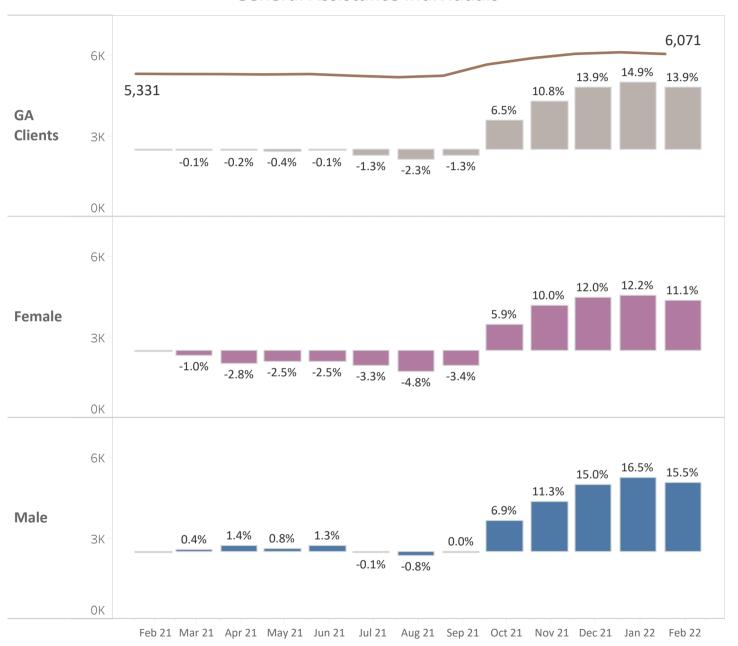






General Assistance (GA) provides cash aid to indigent adults and emancipated minors who are legal residents of Alameda County and who have no other means of support.

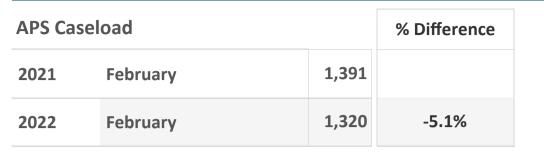
General Assistance Individuals

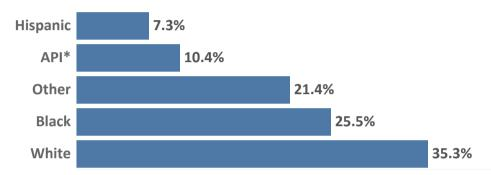


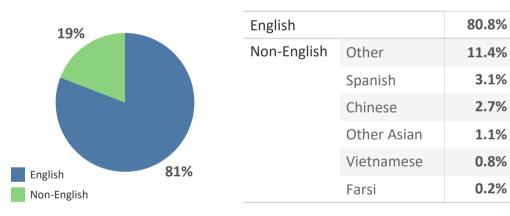
% change/difference is calculated relative to the first month in the observed year.

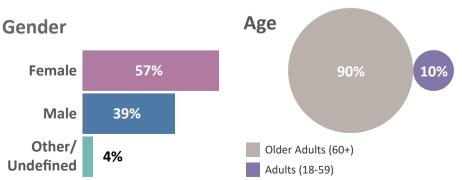
Definitions of terms appear on the last page *Asian/Pacific Islander

Data in this report represent estimates of service delivery units and summary counts. Actual counts may vary from 0% to 5% from similarly published reports.





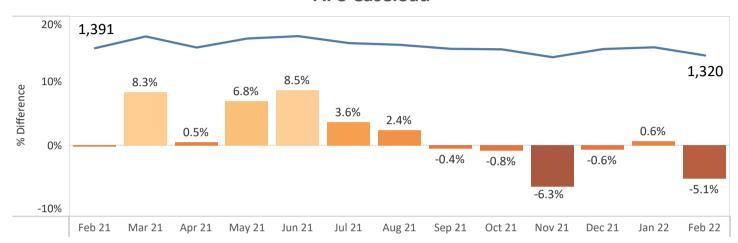




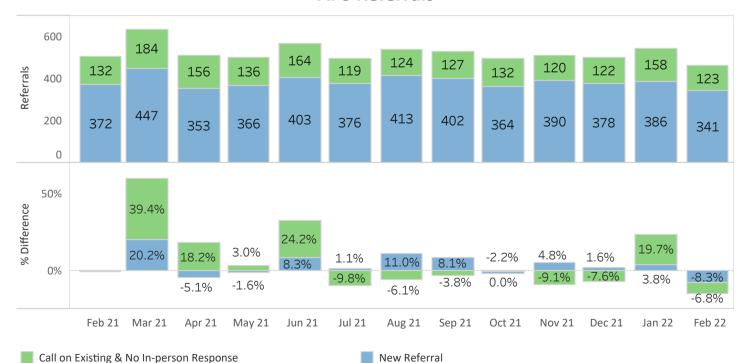
Data in this report represent estimates of service delivery units and summary counts. Actual counts may vary from 0% to 5% from similarly published reports.

Alameda County Division of Adult Protection (DAP) consists of Adult Protective Services (APS), Office of the Public Guardian-Conservator (PG/PC), and the Public Administrator's Office (PA). Together these programs provide a continuum of services that form a safety net for vulnerable adults.

APS Caseload



APS Referrals



% change/difference is calculated relative to the first month in the observed year.

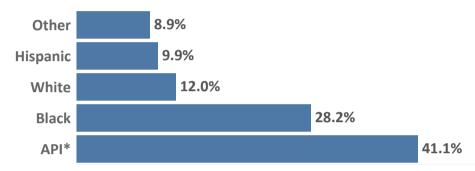
Definitions of terms appear on the last page *Asian/Pacific Islander

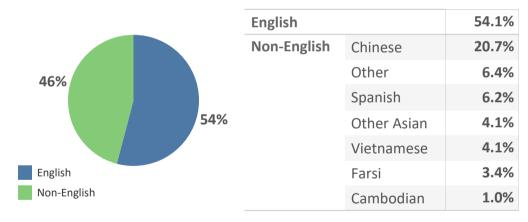
Page 6

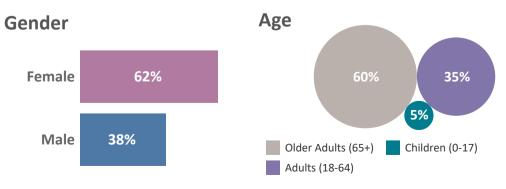
In-Home Supportive Services

IHSS Casel	oad		% Difference
2021	February	25.3K	
2022	February	26.2K	3.6%

Ethnicity and Language



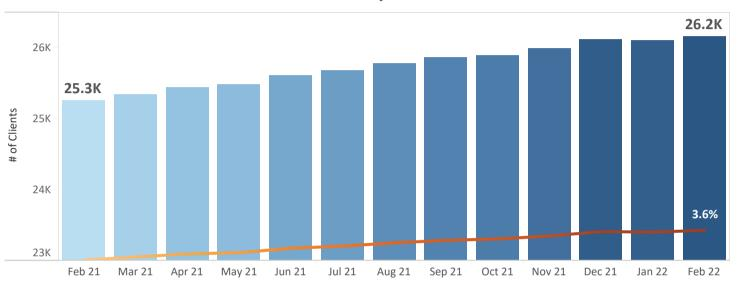




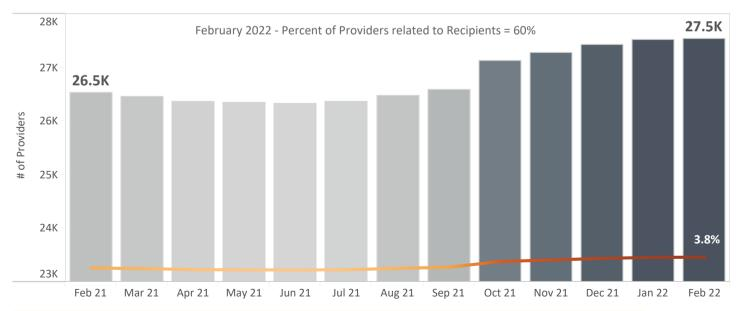
Data in this report represent estimates of service delivery units and summary counts. Actual counts may vary from 0% to 5% from similarly published reports.

IHSS provides in-home care for the elderly and persons with disabilities to support them in their own homes and communities, rather than placing them in more restrictive and expensive institutional care settings.

IHSS Recipients



IHSS Providers

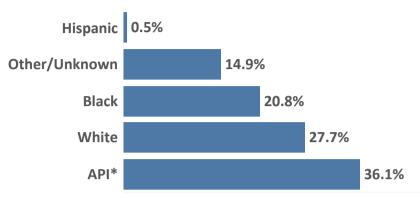


% change/difference is calculated relative to the first month in the observed year.

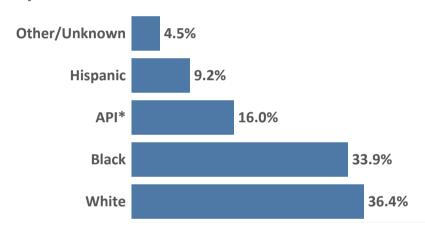
Definitions of terms appear on the last page

*Asian/Pacific Islander

Ethnicity - Congregate Meals



Ethnicity - Home Delivered Meals



Gender - Congregate Meals



Gender - Home Delivered Meals




The Alameda County Area Agency on Aging (AAA) prevents isolation, premature institutionalization, abuse, and negative health outcomes for older adults. In partnership with County-based adult services programs and a wide network of community-based organizations, the AAA provides a continuum of care that is both responsive to older adults' needs and flexible in design.

Access to Nutritious Food

Congregate and home delivered meals are provided to Alameda County older adults who cannot prepare or obtain nutritionally adequate meals for themselves. These meals assist clients in maintaining a nutritious diet.

Total Individuals Served: 18,234



Total Meals Served: 96,250





Child care subsidies are made available to eligible families on a time-limited basis. These subsidies are vital to finding and maintaining employment, education, and training for families and providing an opportunity to support a child's development.

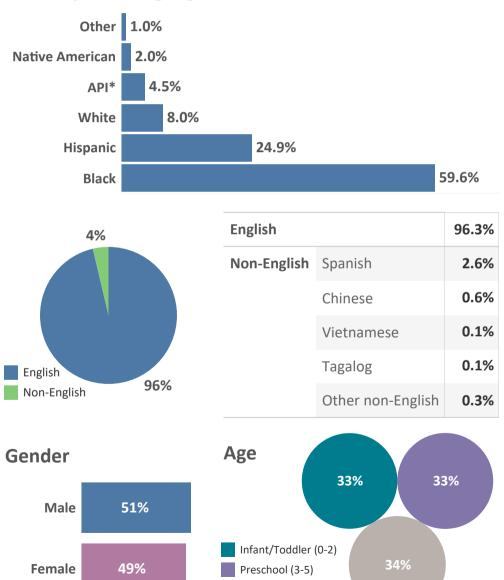
1,129
Children February 2022

82%
CalWORKs Stage 1

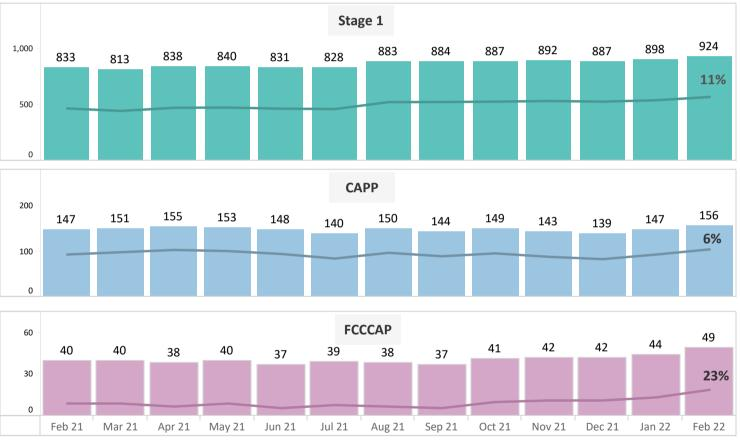
14%
California Alternative
Payment Program (CAPP)

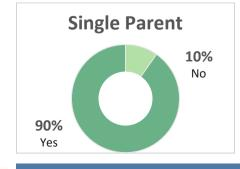
4%
Foster Care Child Care
Allowance Program (FCCCAP)

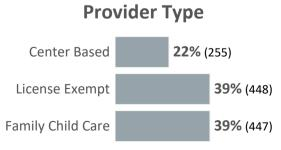
Ethnicity and Language



Child Care Individuals









School Age (5-12)

		Medi	i-Cal	CalFr	esh	CalW	ORKs	General A	ssistance	IHSS		APS	**	Child Welfare		Child	Care
Total Persons		440,899	100.0%	141,448	100.0%	16,979	100.0%	6,071	100.0%	26,164	100.0%	1,320	100.0%	1,557	100.0%	1,129	100.0%
	Female	31,302	7.1%	17,364	12.3%	2	0.0%	248	4.1%	9,430	36.0%	695	52.7%	0	0.0%	182	16.1%
Older Adults (65+) Child Care (5-12)	Male	22,017	5.0%	11,440	8.1%	7	0.0%	150	2.5%	4,330	16.5%	443	33.6%	0	0.0%	201	17.8%
	Undefined	5	0.0%	2	0.0%	0	0.0%	0	0.0%	0	0.0%	55	4.2%	0	0.0%	0	0.0%
Adults (18-64) Child Care (3-5)	Female	143,360	32.5%	41,879	29.6%	2,738	16.1%	1,953	32.2%	6,189	23.7%	57	4.3%	149	9.6%	189	16.7%
	Male	120,096	27.2%	29,294	20.7%	814	4.8%	3,720	61.3%	4,573	17.5%	66	5.0%	124	8.0%	184	16.3%
	Undefined	12	0.0%	5	0.0%	0	0.0%	0	0.0%	0	0.0%	4	0.3%	0	0.0%	0	0.0%
	Female	60,903	13.8%	20,444	14.5%	6,775	39.9%	0	0.0%	526	2.0%	0	0.0%	636	40.8%	183	16.2%
Children (0-17) Child Care (0-2)	Male	63,202	14.3%	21,019	14.9%	6,642	39.1%	0	0.0%	1,116	4.3%	0	0.0%	646	41.5%	190	16.8%
	Undefined	2	0.0%	1	0.0%	1	0.0%	0	0.0%	0	0.0%	0	0.0%	2	0.1%	0	0.0%
Ethnicity		440,899	100.0%	141,448	100.0%	16,979	100.0%	6,071	100.0%	26,164	100.0%	1,320	100.0%	1,557	100.0%	1,129	100.0%
API*		94,923	21.5%	23,940	16.9%	918	5.4%	403	6.6%	10,746	41.1%	137	10.4%	93	6.0%	54	4.8%
Black		62,702	14.2%	31,182	22.0%	6,989	41.2%	2,881	47.5%	7,372	28.2%	337	25.5%	680	43.7%	670	59.3%
Hispanic		133,620	30.3%	26,360	18.6%	4,465	26.3%	569	9.4%	2,582	9.9%	97	7.3%	559	35.9%	264	23.4%
Native American		967	0.2%	324	0.2%	37	0.2%	38	0.6%	70	0.3%	6	0.5%	15	1.0%	37	3.3%
White		148,527	33.7%	59,631	42.2%	4,570	26.9%	2,180	35.9%	3,145	12.0%	466	35.3%	191	12.3%	91	8.1%
Other		160	0.0%	11	0.0%	0	0.0%	0	0.0%	2,249	8.6%	277	21.0%	19	1.2%	13	1.2%
Language		440,899	100.0%	141,448	100.0%	16,979	100.0%	6,071	100.0%	26,164	100.0%	1,320	100.0%	1,557	100.0%	1,129	100.0%
English		289,228	65.6%	103,860	73.4%	13,916	82.0%	5,673	93.4%	14,155	54.1%	1,067	80.8%	1,377	88.4%	1,092	96.7%
Cambodian		528	0.1%	406	0.3%	14	0.1%	4	0.1%	263	1.0%	1	0.1%	0	0.0%	0	0.0%
Chinese		32,524	7.4%	12,554	8.9%	61	0.4%	105	1.7%	5,423	20.7%	35	2.7%	3	0.2%	4	0.4%
Farsi		2,048	0.5%	1,317	0.9%	300	1.8%	9	0.1%	889	3.4%	2	0.2%	2	0.1%	0	0.0%
Other		9,614	2.2%	3,233	2.3%	517	3.0%	83	1.4%	1,685	6.4%	150	11.4%	13	0.8%	17	1.5%
Other Asian		3,942	0.9%	1,218	0.9%	13	0.1%	32	0.5%	1,063	4.1%	14	1.1%	1	0.1%	0	0.0%
Spanish		94,377	21.4%	15,495	11.0%	2,129	12.5%	119	2.0%	1,621	6.2%	41	3.1%	160	10.3%	15	1.3%
Vietnamese		8,638	2.0%	3,365	2.4%	29	0.2%	46	0.8%	1,065	4.1%	10	0.8%	1	0.1%	1	0.1%

Definitions of terms appear on the last page

^{*}Asian/Pacific Islander

^{**} as of January 2022, APS Age Groups are Adults (18-59) and Older Adults (60+)

		Medi-Cal		CalFresh		CalWORKs		General Assistance		IHSS		APS		Child Welfare		Child Care	
Total Persons		440,899	100.0%	141,448	100.0%	16,979	100.0%	6,071	100.0%	26,164	100.0%	1,320	100.0%	1,557	100.0%	1,129	100.0%
North County	Alameda	15,465	3.5%	5,097	3.6%	520	3.1%	124	2.0%	1,028	3.9%	69	5.2%	40	2.6%	17	1.5%
	Albany	3,228	0.7%	700	0.5%	96	0.6%	9	0.1%	74	0.3%	14	1.1%	6	0.4%	3	0.3%
	Berkeley	16,939	3.8%	8,707	6.2%	468	2.8%	363	6.0%	1,244	4.8%	140	10.6%	33	2.1%	28	2.5%
	Emeryville	3,081	0.7%	1,153	0.8%	134	0.8%	63	1.0%	228	0.9%	14	1.1%	7	0.4%	18	1.6%
	Oakland	165,013	37.4%	64,436	45.6%	9,033	53.2%	3,719	61.3%	11,300	43.2%	508	38.5%	477	30.6%	541	47.9%
	Piedmont	611	0.1%	130	0.1%	1	0.0%	5	0.1%	31	0.1%	8	0.6%	2	0.1%	0	0.0%
Tri-City	Fremont	38,807	8.8%	9,956	7.0%	1,084	6.4%	272	4.5%	2,585	9.9%	81	6.1%	61	3.9%	67	5.9%
	Newark	10,306	2.3%	2,367	1.7%	212	1.2%	55	0.9%	655	2.5%	22	1.7%	19	1.2%	12	1.1%
	Union City	17,748	4.0%	4,652	3.3%	451	2.7%	95	1.6%	1,286	4.9%	48	3.6%	25	1.6%	42	3.7%
Central	Castro Valley	11,116	2.5%	2,677	1.9%	219	1.3%	75	1.2%	558	2.1%	45	3.4%	29	1.9%	16	1.4%
County	Hayward	68,089	15.4%	17,958	12.7%	2,232	13.1%	660	10.9%	3,080	11.8%	144	10.9%	163	10.5%	197	17.4%
	San Leandro	38,761	8.8%	12,089	8.5%	1,264	7.4%	288	4.7%	2,077	7.9%	98	7.4%	84	5.4%	89	7.9%
	San Lorenzo	8,957	2.0%	2,367	1.7%	186	1.1%	77	1.3%	462	1.8%	20	1.5%	26	1.7%	10	0.9%
Tri-Valley	Dublin	7,929	1.8%	2,032	1.4%	178	1.0%	38	0.6%	553	2.1%	18	1.4%	21	1.3%	23	2.0%
	Livermore	14,190	3.2%	3,293	2.3%	395	2.3%	125	2.1%	507	1.9%	42	3.2%	39	2.5%	41	3.6%
	Pleasanton	7,899	1.8%	1,723	1.2%	174	1.0%	31	0.5%	430	1.6%	35	2.7%	15	1.0%	5	0.4%
Other	Other	12,760	2.9%	2,111	1.5%	332	2.0%	72	1.2%	66	0.3%	14	1.1%	510	32.8%	20	1.8%

Cases by Program and City of Residence

		Medi-Cal CalFresh		CalW	ORKs	General Assistance		IHSS		APS		Child Welfare		Child Care			
Total Cases		248,124	100.0%	86,587	100.0%	7,507	100.0%	5,990	100.0%	26,164	100.0%	1,320	100.0%	1,557	100.0%	1,129	100.0%
North County	Alameda	8,896	3.6%	3,029	3.5%	215	2.9%	122	2.0%	1,028	3.9%	69	5.2%	40	2.6%	17	1.5%
	Albany	1,757	0.7%	407	0.5%	32	0.4%	9	0.2%	74	0.3%	14	1.1%	6	0.4%	3	0.3%
	Berkeley	12,196	4.9%	7,233	8.4%	219	2.9%	363	6.1%	1,244	4.8%	140	10.6%	33	2.1%	28	2.5%
	Emeryville	2,050	0.8%	794	0.9%	56	0.7%	62	1.0%	228	0.9%	14	1.1%	7	0.4%	18	1.6%
	Oakland	92,878	37.4%	39,685	45.8%	4,175	55.6%	3,701	61.8%	11,300	43.2%	508	38.5%	477	30.6%	541	47.9%
	Piedmont	445	0.2%	105	0.1%	1	0.0%	5	0.1%	31	0.1%	8	0.6%	2	0.1%	0	0.0%
Tri-City	Fremont	21,602	8.7%	5,679	6.6%	416	5.5%	257	4.3%	2,585	9.9%	81	6.1%	61	3.9%	67	5.9%
	Newark	5,535	2.2%	1,397	1.6%	92	1.2%	53	0.9%	655	2.5%	22	1.7%	19	1.2%	12	1.1%
	Union City	9,753	3.9%	2,634	3.0%	181	2.4%	90	1.5%	1,286	4.9%	48	3.6%	25	1.6%	42	3.7%
Central County	Castro Valley	6,177	2.5%	1,589	1.8%	101	1.3%	73	1.2%	558	2.1%	45	3.4%	29	1.9%	16	1.4%
	Hayward	35,594	14.3%	10,283	11.9%	926	12.3%	647	10.8%	3,080	11.8%	144	10.9%	163	10.5%	197	17.4%
	San Leandro	20,607	8.3%	6,901	8.0%	582	7.8%	286	4.8%	2,077	7.9%	98	7.4%	84	5.4%	89	7.9%
	San Lorenzo	4,757	1.9%	1,395	1.6%	86	1.1%	72	1.2%	462	1.8%	20	1.5%	26	1.7%	10	0.9%
Tri-Valley	Dublin	4,429	1.8%	1,119	1.3%	63	0.8%	34	0.6%	553	2.1%	18	1.4%	21	1.3%	23	2.0%
	Livermore	7,706	3.1%	1,884	2.2%	169	2.3%	115	1.9%	507	1.9%	42	3.2%	39	2.5%	41	3.6%
	Pleasanton	4,626	1.9%	1,041	1.2%	66	0.9%	29	0.5%	430	1.6%	35	2.7%	15	1.0%	5	0.4%
Other	Other	9,116	3.7%	1,412	1.6%	127	1.7%	72	1.2%	66	0.3%	14	1.1%	510	32.8%	20	1.8%

Definition of Terms

CalWORKs

Two Parent Families: Families with children living in the home with two non-disabled, natural or adoptive parents.

Non-Needy Caretaker Relative: Families with children living in the home whose natural or adoptive parents are ineligible or excluded from receiving assistance.

Temporary Assistance for Needy Families (TANF) Timed-Out: Families with children living in the home whose parents are ineligible to receive assistance because an adult head-of-household or spouse of a head-of-household has received federal TANF assistance for a total of 48 cumulative months.

Child-Only: Families with children living in the home whose parents are ineligible to receive assistance.

Total Clients in Welfare to Work: All active CalWORKs adults who have been registered into the Welfare to Work (WTW) program. WTW is the mandatory employment and training program for CalWORKs adults. Clients must register for WTW unless exempted for a condition that prevents them from working. Not all registered WTW clients are actively engaged in the program, as they may be scheduled for activities that have not yet begun, between activities, or non-compliant prior to sanction.

Subsidized Work and Community Experience: Includes public or private sector employment under the close supervision of the activity provider that helps provide basic job skills and can help lead to eventual unsubsidized employment.

Paying Jobs: Includes unsubsidized and subsidized, public and private sector jobs and self-employment.

CalFresh

Non-Assistance CalFresh Individuals: Client receives CalFresh assistance but does not receive a monthly cash grant under the California Work Opportunity and Responsibility to Kids (CalWORKs) program or other state-funded program.

All CalFresh Individuals: All clients receiving CalFresh.

Non-Assistance CalFresh Caseloads: Non-Assistance CalFresh recipients are those who get CalFresh each month, but do not receive a monthly cash grant under the California Work Opportunity and Responsibility to Kids (CalWORKs) program.

All CalFresh Caseloads: All cases receiving CalFresh.

Child Welfare

Non-Minor Dependents: Youth ages 18-20 in Extended Foster Care under AB12.

SILP: Supervised Independent Living Placement.

Guardian Home: Placement with court-appointed legal guardian.

Relative/NREFM: Relative/Non-Relative Extended Family Member.

Group Home: 24-Hour staffed residential and/or treatment facility for foster youth.

Foster Family Home: County licensed foster care home.

Foster Family Agency Home: Foster home certified by a Foster Family Agency.

STRTP: Short Term Residential Therapeutic Program.

THP+FC: Transitional Housing Program plus Foster Care, which provides supportive housing for older teens and non-minor dependents.

Child Care

CalWORKs Stage One: Supports a family's access to immediate and continuous child care as parents/caregivers participate in their welfare-to-work activities.

California Alternative Payment Program (CAPP): Provides child care to low to moderate income families. Families must be working, enrolled in training towards a vocational goal, physically or mentally incapacitated, or seeking employment.

Foster Care Child Care Allowance Program (FCCCAP): Provides a time limited "bridge" to longer term child care solutions. The program is used at the time of placement to stabilize children in the best possible setting.

Single Parent: Sole parent/caretaker who lives with and is legally/financially responsible for the child.

Licensed Family Child Care (FCC): A business which provides child care in an individual's private home. FCCs vary widely from a home that can care for a few children up to a large family child care home that cares for up to 14 children.

Center-Based Program (also known as "Child Care Center" or "Day Care Center"): Any child care facility of any capacity, other than a family child care home as defined in Education Code Section 102352f.(1).

License-Exempt: Child care providers who can operate legally without a license.